# Original Sugar intake is correlated with adiposity and obesity indicators and sedentary lifestyle in Brazilian individuals with morbid obesity

M. I. B. Penatti<sup>1</sup>, F. S. Lira<sup>2</sup>, C. K. Katashima<sup>3</sup>, J. C. Rosa<sup>4</sup> and G. D. Pimentel<sup>3</sup>

<sup>1</sup>Pós-graduação Lato sensu em Bases Fisiológicas e Metabólicas Aplicadas à Atividade Física e Nutrição, ICB. Universidade de São Paulo (USP). São Paulo/SP. Brasil. <sup>2</sup>Departamento de Fisiologia. Universidade Federal de São Paulo (UNIFESP). São Paulo/SP. Brasil. <sup>3</sup>Departamento de Clínica Médica. Universidade Estadual de Campinas (UNICAMP). Campinas/SP. Brasil. <sup>4</sup>Departamento de Fisiologia e Biofísica. Instituto de Ciências Biomédicas. Universidade de São Paulo (USP). São Paulo/SP. Brasil.

#### Abstract

Obesity is a chronic disease characterized by increased accumulation of body fat. We evaluated the socioeconomic aspects, body composition, risk of metabolic complications associated with obesity, eating habits and lifestyle in both women and men adults and elderly with body mass index (BMI)  $\geq$  40 kg/m<sup>2</sup>. Among the subjects studied, 79% (n = 32) are female, 5% (n = 2) smokers, 39% (n = 16) use alcohol and only 24% (n = 10) are practitioners of physical exercise. The higher food intake was breads, followed by rice. The daily intake of fruits and vegetables is low. Positive correlation between consumption of sugar and BMI and abdominal circumference (AC) was observed. In summary, was found that morbidly obese patients that looking for nutritional counseling presents increased body fat, poor eating habits and sedentary lifestyle.

(Nutr Hosp. 2012;27:1547-1553)

DOI:10.3305/nh.2012.27.5.5923

Key words: Obesity. Food intake. Body composition. Consumption of sugar.

#### Introduction

Obesity is a chronic disease characterized by the excessive accumulation of body fat, which is considered to be one of the biggest public health problems.<sup>1,2</sup> Recently, 1.6 billion adults in the world are overweight and 400 million are obese. In 2015 is estimated that will have 2.3 billion overweight people and 700 million obese.<sup>3</sup>

**Correspondence:** Gustavo Duarte Pimentel. Deparment of Internal Medicine. FCM-State University of Campinas (UNICAMP), MA. 13083-970 Campinas/SP. Brazil. E-mail: gupimentel@yahoo.com.br

Recibido: 19-II-2012. 1.ª Revisión: 3-V-2012. Aceptado: 30-V-2012.

#### LA INGESTA DE AZÚCAR SE CORRELACIONA CON INDICADORES DE ADIPOSIDAD Y EL SEDENTARISMO EN LOS INDIVIDUOS BRASILEÑOS CON OBESIDAD MÓRBIDA

#### Resumen

La obesidad es una enfermedad crónica caracterizada por una acumulación aumentada de grasa corporal. Evaluamos los aspectos socioeconómicos, la composición corporal, el riesgo de complicaciones metabólicas asociadas con la obesidad. los hábitos dietéticos y el estilo de vida en mujeres y hombres adultos y ancianos con un índice de masa corporal (IMC)  $\ge$  40 kg/m<sup>2</sup>. De entre los sujetos estudiados, el 79% (n = 32) eran mujeres, el 5% (n = 2) fumadores, el 39% (n = 16) consumía alcohol y sólo el 24% (n = 10) practicaba algún ejercicio físico. El mayor consumo de alimentos fue de pan seguido de arroz. El consumo diario de frutas y verduras fue bajo. Se observó una correlación positiva entre el consumo de azúcar y el IMC y la circunferencia abdominal (CA). En resumen, se halló que los pacientes con obesidad mórbida que buscan consejo nutricional presentan un aumento de la grasa corporal, hábitos alimenticios deficientes y un estilo de vida sedentario.

(Nutr Hosp. 2012;27:1547-1553)

#### DOI:10.3305/nh.2012.27.5.5923

Palabras clave: Obesidad. Consumo de alimentos. Composición corporal. Consumo de azúcar.

The positive energetic balance can be seen as one of the possible obesity causes. Some aspects as compulsive eating, resistance to clinical treatment (insufficient or non-sustained weight loss) and frequent association with interrelated diseases, contribute to weight gain.<sup>47</sup>

Obesity represents the highest nutritional problem noticed in the last years, contributing considerably to the increase of Chronic Non-Communicable Diseases (CNCD),<sup>8</sup> which presents high mortality rate. Poor eating habits and sedentary lifestyle, which lead to overweight, were appointed as the second most common cause of death in the United States of America, which stands only behind tobacco smoking.<sup>9-12</sup>

Some studies about evolution of food availability in Latin America point to increasing tendencies of fat and sugar participation in diets.<sup>13-16</sup> There are evidences that

sugar intake influences negatively general characteristics of diet, which may contribute to increase intake of calories<sup>17</sup> leading to metabolic syndrome.<sup>18,19</sup> Therefore, this study aims at evaluating socio-economic aspects, body composition, eating habits and lifestyle in individuals with morbid obesity (body mass index (BMI)  $\ge$  40 kg/m<sup>2</sup>).

## Methods

#### Individuals and methods

Cross-sectional and retrospective study was performed with patients from Nutrition Clinic, named Santa Paulina, at the Catholic University of Santos, located in the city of Santos, Brazil, during the months of March until July 2010. The only criterion used was the inclusion of adult individuals of both genders with BMI  $\ge$  40 kg/m<sup>2</sup> classified as morbid obesity.

#### *Evaluation of socio-economic and lifestyle characteristics*

Socio-economic characteristics were obtained from each patient's record, specifically from the diet anamnesis applied on their first visit day with Nutritionist (complete nutritional evaluation). In this anamnesis, other data were obtained, such as family income, school background, types of occupation, reason for attendance, alcoholism, smoking habits, physical activity (type and frequency) and presence of diseases.

#### Evaluation of body composition

For the body composition, the abdominal circumference (AC), BMI and body fat percentage were measured. Weight and height measurements were taken according to the model proposed by Lohman et al.<sup>20</sup> The AC measurement was taken with the person in standing position, at the widest abdominal perimeter, between the last rib and the ileac crest, in accordance with the World Health Organization.<sup>21</sup>

Body fat percentage was obtained by bioelectrical impedance (BIA), brand Biodynamics Model<sup>®</sup> model 310, in accordance with Heyward & Stolarczyk<sup>22</sup> and classified according to Bray,<sup>23</sup> where reference values change with gender (normality for men 15-25% and for women 20-35%).

#### Evaluation of eating habits

Data about eating habits and consumption were obtained with the food frequency questionnaire defined by own authors and converted into daily servings.

Food frequency questionnaire was accomplished as follows: frequency by week, number of times that the

patient reported consumption per week divided by seven (days of week), which is obtaining a decimal value. For daily servings, the following example: bread 4 times per week à 4/7 = 0.57 (represents how many times it is consumed in day). If it is daily frequency, the numbers are whole, 1, 2 or more times a day, that is, the following terminology is considered: 1x a week (0.14), 2x a week (0.28), 3x a week (0.42), 4x a week (0.57), 5x a week (0.71), 6x a week (0.82) and 7x a week, for instance, all days are equivalent to 1.

Table I   Socio-demographic characteristics of patients					
Variables	n (%)				
<i>Gender</i> Female Male	32 (79) 9 (21)				
Family Income 1-2 minimum wages Over 2 minimum wages	10 (24) 31 (76)				
Educational background Up to high school High school (ongoing, incomplete or complete)	29 (71) 12 (29)				
Occupation Retired/Homemaker With paid activity	16 (39) 25 (61)				
Reasons for attendance Life quality improvement Others <sup>(1)</sup>	36 (87) 5 (13)				
Alcoholism Yes No	16 (39) 25 (61)				
Smoking Yes No	2 (5) 39 (95)				
Physical activity No Yes <sup>(2)</sup>	31 (76) 10 (24)				
$BMI (Body Mass Index) > 40 \le 45 > 45 < 50 > 50$	26 (63) 11 (27) 4 (10)				
Correlated diseases CNCD <sup>(3)</sup> Bones <sup>(4)</sup> Psychic <sup>(5)</sup> GIT <sup>(6)</sup> Others <sup>(7)</sup>	56 (61) 9 12 5 9				

<sup>(1)</sup>Recommendations for bariatric surgery, breast cancer.

<sup>(2)</sup>Walking, soccer, weight training, aerobic exercises.

<sup>(3)</sup>Chronic non-communicable diseases: bronchitis, breast cancer, cardiomegaly, diabetes, dyslipidemia, hypertension, obesity.

<sup>(4)</sup>Arthritis, bone pains, herniated disc, osteoporosis.

<sup>(5)</sup>Psychics: anxiety, depression, bipolar disorder.

<sup>(6)</sup>Gastrointestinal Tract: colitis, gastritis, hiatal hernia.

<sup>79</sup>Others: uric acid, hepatic steatosis, glaucoma, hypothyroidism, labyrinthitis, Down syndrome, Hashimoto syndrome.

#### Statistical analysis

Statistical analysis were performed by STATIS-TICA 6.0 software, adopting p < 0.05 as significant level. Data were distributed into mean, median, minimum, maximum and standard deviation. Pearson's correlation was performed to correlate the sugar consumption with BMI and AC, and bread servings with physical activity level.

## Results

In table I, from the 41 patients assessed, 79% (n = 32) were both adult and elderly women and 21% (n = 9) adult and elderly men. As for the financial condition, based in family income in minimum wages, approximately 76% (n = 31) presented an income of over 2 wages.

As for school background, was observed that individuals present low level: 71% (n = 29) studied up to high school. The type of occupation corresponds to the current job, and not necessarily to the user's educational training. Therefore, were considered jobs like candy store and coffee shop clerks, accountant, nurse and pharmacy's assistants, journalist, teacher, physiotherapist, among others (table I).

Most patients, 87% (n = 36), came to the nutritional clinic at University to improvement quality of life and to lose weight through Brazilian food guide pyramid (table I).

According to the individuals themselves, only 5% (n = 2) had smoking habits and 39% (n = 16) consumed alcoholic beverages. In the same proportion, physical activity is rare in more than half of the patients, only 24% (n = 10) engaged in some form of weekly physical activity (table I).

On table II, was we observed that the maximum BMI found was 54 kg/m<sup>2</sup>, the same way the maximum AC was 148 cm, values considered to be very high according to the cut-off points of WHO. Body fat percentage was present in 97.6% (n = 40) from individuals evaluated, in according to Bray.<sup>23</sup>

We also verified that bread and rice (cereal, roots and tubercles group) presented a high level of daily consumption (73.2% and 87.8%; n = 30 and n = 36, respectively). The daily consumption of cooked/ uncooked greens occurred only 56.1% (n = 23) for leaves and 43.9% (n = 18) for vegetables. The daily consumption of fruit was also was not sufficient: 51.2% (n = 21). It was clarified with a low daily intake of natural fruit juice, 46.3% (n = 19) who was consumed "rarely/never". For the sugar servings intake, 34.1% (n = 14) consumed every day, which may be the result of its replacement for dietetic sweeteners, since they were consumed more often daily (53.7%) (n = 22). The result of the consumption frequency of sweets was for most interviewed subjects (39%, n = 16) intake "weekly" and only 6 (14.6%) report intake daily. Besides, the most food daily is bread, followed by rice, which was observed intake of once per day (table III).

With aim to clarify what food group is responsible to aggravate of morbid obesity, we performed the analysis of Pearson's correlation, thus we observed a positive correlation between sugar intake and BMI (fig. 1) and AC (fig. 1B), which could have happened because the individuals who have higher BMI. Furthermore, was found a negative correlation between the consumption frequency of bread with physical activity frequency per week (fig. 2).

## Discussion

According to socio-economic data, we observed that morbid individuals evaluated in the present study are low level of school background and family income (table I); which is related to the poor nutrition quality, instead of ingestion of fruit and greens.<sup>24</sup> On the other hand, overweight in Brazil reaches half of the men and women, exceeding 28 times the prevalence of underweight in men and 13 times in women.<sup>25</sup>

According to correlation analysis of figures 1A and 1B, we found a similarity with the study of Levy et al.<sup>13</sup> which evaluated the influence sugar consumption on energetic participation of macronutrients from diet and observed that for each calorie gained from sugar increases in 0.3 the participation calories of fats and

Table II   Profile anthropometric of patients									
Variables	Mean	Median	Minimum	Maximum	S.D.				
Age (years)	48.5	49.0	20.0	80.0	15.5				
BMI adults	44.6	42.6	40.3	54.0	3.7				
BMI elderly	43.7	43.1	40.1	47.6	2.6				
% Fat male	34.8	34.9	29.8	39.6	2.9				
% Fat female	44.6	45.2	31.8	50.1	3.5				
Abdominal Circumference (cm) male	131.7	133.0	120.0	148.0	10.5				
Abdominal Circumference (cm) female	123.6	116.0	117.0	125.0	8.9				

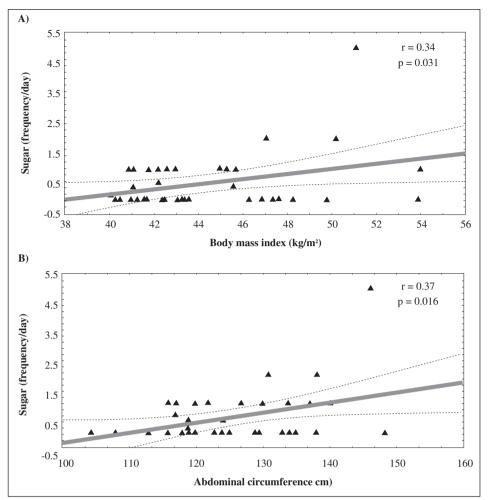
BMI: Body mass index; S.D: Standard deviation.

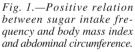
Fe	ood freque	ncy quest		l <b>e III</b> in accora	lance with	h food gr	oups		
Food	Da	aily	Wee	ekly	Some	etimes	Rarely	Never	Total number
		Cereal,	Roots and	l Tubercl	es Group				
	N	%	N	%	N	%	N	%	
Bread	30	73.2	10	24.4	0	0.0	1	2.4	41
Rice	36	87.8	4	9.8	0	0.0	1	2.4	41
Cereals Bars	2	4.9	10	24.4	2	4.9	27	65.9	41
Pasta	1	2.4	29	70.7	9	22.0	2	4.9	41
Potato	3	7.3	25	61.0	11	26.8	2	4.9	41
Corn	0	0.0	4	9.8	9	22.0	28	68.3	41
Crackers	8	19.5	14	34.1	10	24.4	9	22.0	41
Cookies	3	7.3	6	14.6	7	17.1	25	61.0	41
Mean	10.4	-	12.8	-	6.0	-	11.9	-	_
		Veg	etable an	d Fruit G	roup				
	N	%	N	%	N	%	N	%	
Cooked/Uncooked Leaves	23	56.1	14	34.1	4	9.8	0	0.0	41
Cooked/Uncooked Vegetables	18	43.9	19	46.3	2	4.9	2	4.9	41
Fruits	21	51.2	17	41.5	0	0.0	3	7.3	41
Fruit Juice	4	9.8	15	36.6	3	7.3	19	46.3	41
Mean	16.5	-	16.25	_	2.25	_	6	-	_
		Λ	leat and	Egg Groi	ıp	1			
	N	%	N	%	N	%	N	%	
Eggs	2	4.9	26	63.4	8	19.5	5	12.2	41
Red Meat	12	29.3	27	65.9	2	4.9	0	0.0	41
Swine Meat	0	0.0	7	17.1	12	29.3	22	53.7	41
Poultry Meat	5	12.2	30	73.2	5	12.2	1	2.4	41
Fish	1	2.4	11	26.8	12	29.3	17	41.5	41
Mean	4	-	20.2	-	7,8	-	9	-	_
	-	Su	gar and S	Sweet Gro	бир	1	1		
	N	%	N	%	N	%	N	%	
Sugar	14	34.1	4	9.8	0	0.0	23	56.1	41
Sweetener	22	53.7	1	2.4	1	7.3	15	36.6	39*
Chocolate Powder Mix	4	9.8	7	17.1	5	12.2	25	61.0	41
Filled Cookies	1	2.4	5	12.2	8	19.5	27	65.9	41
Sweets in general	6	14.6	16	39.0	9	29.3	7	17.1	38*
Jam	0	0.0	3	7.3	5	12.2	33	80.5	41
Powder Juice	9	22.0	8	19.5	7	17.1	17	41.5	41
Mean	8.0	_	6.3	_	5.7	_	21.0	_	_

\*Numbers of food frequency questionnary with no answer in this item.

reduces in 0.07 the participation of proteins, which may be one of the reasons for favoring weight gain and increasing of AC.<sup>13</sup> Monteiro et al.<sup>26</sup>, in the last three decades, one of the main change in dietary pattern was the increase of simple sugar intake.

As observed in the present study, more than half of the individuals consume fruit and greens daily (table II). This is also verified in other regions of Brazil, where consumption of fruit and greens, in five or more days per week, is 7.3% in Macapá and 38.6% in Porto Alegre.<sup>27</sup> According to the correlation between physical activity levels and bread consumption (fig. 2), we observed that patients who engage in physical activity frequently present improvement in eating habits. Thus, the initiative of eating habits re-education during morbid obesity is seen as a good nutritional evolution. Besides, is known that physical activity can improvement insulin sensitivity, increasing the expression of the intracellular proteins from insulin signaling, such as the phosphorylation in tyrosine of insulin receptor and insulin receptor substrate 1, as well as to increase the transport of glucose





in the skeletal muscle. Exercises also increase blood flow, allowing higher insulin availability for other peripheral tissues.<sup>28</sup> This is a highly important factor, considering that sedentary lifestyle is present in subjects evaluated in present study.

Evidences indicate that physical exercise, changes in eating habits and non-pharmaceutical treatments, decreases AC, arterial pressure and triacylglycerol levels, reducing obesity, as well as the prevalence of metabolic syndrome.<sup>4,5,29</sup>

According to OPAS<sup>30</sup> the low physical activity level causes 1.9 million deaths per year in the world. In general, is estimated that the lack of exercise may be responsible for 10% to 16% of breast and colon cancer and diabetes, and for 22% of the ischemic heart disease. However, chronic diseases are responsible for 59% of 56.5 million annual deaths and 45.9% of total amount of diseases.

In present study, 100% of individuals are found at risk of metabolic problems associated to obesity, according to AC. Furthermore, AC is the best parameter to assess the risks imposed by accumulation of fat cells, once fat triples the risk for heart attacks or strokes; raises 5 times the probability of developing diabetes; offers 30% of cancer risk, especially of breast, uterus and colon; raises serum triacylglicerol levels and LDL-c; increases blood pressure; and contributes to sleep apnea.<sup>31-34</sup>

Gomes<sup>35</sup> found that fruits, greens and vegetables as part of habitual diet can prevent non-communicable chronic diseases, besides yielding an appropriate ingestion of micronutrients and fibers. However, Ferreira & Magalhães<sup>36</sup> observed that the consumption of vegetables is rarely achieved by obese subjects. On the other hand, a household survey conducted in São Paulo city from 1979 to 1999, showed an increase of 500% of consumption of sweets.<sup>37</sup> It cannot be stated for sure, but in some cases, the food frequency questionnaire is not answered truthfully and facts might be obscured. To avoid embarrassment, the lie appears as a mode to cover dysfunctional behavior.<sup>38</sup>

#### Conclusion

In summary, we verified that morbid obsesses who are looking for nutritional counseling presents poor eating habits and sedentary lifestyle.

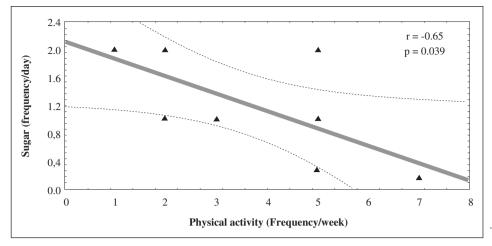


Fig. 2.—Negative relation between bread consumption frequency and physical activity frequency per week.

Particularly, sugar was considered one of main aggravating factors of body gain and physical exercise frequency showed to be associated with the reduction of bread intake. Therefore, we highlight the relevance of associating physical activity plus nutritional counseling for reduction of body fat in individuals with morbid obesity.

#### References

- Toledo CC, Camilo GB, Guimarães RL, Moraes FR, Júnior CS. Qualidade de vida no pós-operatório tardio de pacientes submetidos à cirurgia bariátrica. *Rev Atenção Primária Saúde* 2010; 13 (2): 202-9.
- Pimentel GD, Bernhard AB, Frezza MR, Rinaldi AE, Burini RC. Bioelectric impedance overestimates the body fat in overweight and underestimates in Brazilian obese women: a comparison with Segal equation 1. *Nutr Hosp* 2010; 25 (5):741-5.
- Moock M, Mataloun SE, Pandolfi M, Coelho J, Novo N, Compri PC. Impacto da obesidade no tratamento intensivo de adultos. *Rev Bras Terapia Intens* 2010; 22 (2): 133-7.
- Pimentel GD, Arimura ST, de Moura BM, Silva ME, de Sousa MV. Short-term nutritional counseling reduces body mass index, waist circumference, triceps skinfold and triglycerides in women with metabolic syndrome. *Diabetol Metab Syndr* 2010; 10; 2: 13.
- Pimentel GD, Portero-McLellan KC, Oliveira EP, Spada AP, Oshiiwa M, Zemdegs JC, Barbalho SM. Long-term nutrition education reduces several risk factors for type 2 diabetes mellitus in Brazilians with impaired glucose tolerance. *Nutr Res* 2010; 30 (3): 186-90.
- Souza DR, Anjos LA, Wahrilich V, Vasconcellos MTL, Machado JM. Ingestão alimentar e balanço energético da população adulta de Niterói, Rio de Janeiro, Brasil: resultados da Pesquisa de Nutrição, Atividade Física e Saúde (PNAFS). *Cad Saúde Públ* 2010; 26 (5): 879-90.
- Santo MA, Cecconello I. Obesidade mórbida: controle dos riscos. Arq Gastroenterol 2008; 45 (1): 1-2.
- Rinaldi AE, Pimentel GD, Pereira AF, Gabriel GF, Moreto F, Burini RC. Metabolic syndrome in overweight children from the city of Botucatu-São Paulo State-Brazil: agreement among six diagnostic criteria. *Diabetol Metab Syndr* 2010; 2 (1): 39.
- 9. Chopra M, Galbraith S, Darnton-Hill I. A global response to a global problem: the epidemic of overnutrition. *Bull World Health Organiz* 2002; 80 (12): 952-8.
- 10. Jacoby E. The obesity epidemic in the Americas: making healthy choices the easiest choices. *Rev Panamericana Salud Publ* 2004; 15 (4): 278-84.

- 11. Lira FS, Rosa JC, Pimentel GD, Souza HA, Caperuto EC, Carnevali LC Jr, Seelaender M, Damaso AR, Oyama LM, de Mello MT, Santos RV. Endotoxin levels correlate positively with a sedentary lifestyle and negatively with highly trained subjects. *Lipids Health Dis* 2010; 9: 82.
- WHO-World Health Organization. *Data and Statistics*. Available at: http://www.who.int/research/en/. Acessed in: 09 Abr 2011.
- Levy RB, Claro RM, Monteiro CA. Aquisição de açúcar e perfi de macronutrientes na cesta de alimentos adquirida pelas famílias brasileiras (2002-2003). *Cad Saúde Públ* 2010; 26 (3): 472-80.
- Bermudez O, Tucker KL. Trends in dietary patterns of Latin American populations. *Cad Saúde Públ* 2010; 19 (Suppl. 1): 87-99.
- Pimentel GD, Moreto F, Corrente JE, Portero-McLellan KC, Burini RC. [Relationship of pattern hyperlipidic intake with quality of diet, insulin resistance and homocysteinemia in adults]. Acta Med Port 2011; 24 (5): 719-26.
- 16. Pimentel GD, Lira FS, Rosa JC, Oliveira JL, Losinskas-Hachul AC, Souza GI, das Graças T do Carmo M, Santos RV, de Mello MT, Tufik S, Seelaender M, Oyama LM, Oller do Nascimento CM, Watanabe RH, Ribeiro EB, Pisani LP. Intake of trans fatty acids during gestation and lactation leads to hypothalamic inflammation via TLR4/NF Bp65 signaling in adult offspring. J Nutr Biochem 2012; 23 (3): 265-71.
- Levy RB, Claro RM, Monteiro CA. Sugar and total energy content of household food purchases in Brazil. *Cad Saúde Públ* 2009; 12 (2): 2084-91.
- Dubois L, Farmer A, Girard M, Peterson K. Regular sugarsweetened beverage consumption between meals increases risk of overweight among preschool-aged children. *J Am Diet Association* 2007; 107 (6): 924-34.
- Garroust-Orgeas M, Troche G, Azoulay E, Caubel A, Lassence A, Cheval C. Body mass index: an additional prognostic factor in ICU patients. *Intensive Care Medicine* 2004; 30 (3): 437-43.
- 20. Lohman TG, Roche AF, Martorell R. Anthropometric Standardization Reference Manual. Champaign, Illinois: Human Kinetics Books; 1991.
- Molarius A, Seidell JC, Sans S, Tuomilehto J, Kuulasmaa K. Varying sensitivity of waist action levels to identif y subjects with overweight or obesity in 19 populations of the WHO MONICA Project. J Clin Epidemiol 1999; 52 (12): 1213-24.
- Heyward VH, Stolarczyk LM. Método de Impedância Bioelétrica. In: Heyward VH, Stolarczyk LM. Avaliação da composição corporal aplicada. São Paulo: Manole, 2000, pp. 47-60.
- Bray GA. An approach to the classification and evaluation of obesity. In: Björntorp P, Brodoff BN. Obesity. Philadelphia: JB Lippincott, 1992, pp. 294-308.
- 24. Portero-Mclellan KC, Pimentel GD, Corrente JE, Burini RC. Association of fat intake and socioeconomic status on anthro-

pometric measurements of adults. *Cad Saúde Coletiva* 2010; 18 (2): 266-74.

- 25. POF-Pesquisa de Orçamentos Familiares. Ministério do Planejamento, Orçamento e Gestão. Instituto Brasileiro de Geografia e Estatística – IBGE. Diretoria de Pesquisas. Coordenação de Trabalho e Rendimento, Rio de Janeiro, 2010. Available at: < http://www.ibge.gov.br/home/estatistica/populacao/condicao devida/pof/2008\_2009/POFpublicacao.pdf Accessed in: 09 Abr 2011.
- Monteiro CA, Conde WL, Castro IRR. A tendência cambiante da relação entre escolaridade e risco de obesidade no Brasil (1975-1997). *Cad Saúde Públ* 2003; 19 (Suppl. 1): 67-75.
- 27. Vigitel Brasil 2006. Vigilância de fatores de risco e proteção para doenças crônicas por inquérito telefônico. Ministério da Saúde, Secretaria de Vigilância em Saúde, Secretaria de Gestão Estratégica e Participativa. Brasília: Ministério da Saúde, 2007, p. 297.
- Lupatini Filho JO, Silva JC, Pomatti DM, Bettinelli LA. Síndrome Metabólica e Estilo de Vida. *Rev Gaúcha Enfermagem* 2008; 29 (1): 13-20.
- Mujica V, Urzúa A, Leiva E, Diaz N, Moore-Carrasco R, Vásquez M, Rojas E, Icaza G, Toro C, Orrego R, Palomo I. Intervention with education and exercise reverses the metabolic syndrome in adults. *J Am Soc Hypertens* 2010; 4 (3): 148-53.
- OPAS. Atividade física. In: Doenças crônico-degenerativas e obesidade: estratégia mundial sobre alimentação saudável, atividade física e saúde, Brasília, 2003, 60 p.

- Rosa EC, Zanella MT, Ribeiro AB, Kohlmann-Junior O. Visceral obesity, hypertension and cardio-renal risk: a review. *Arg Bras Endocrinol Metabol* 2005; 49 (2): 196-204.
- 32. Arimura ST, Moura BM, Pimentel GD, Silva ME, Sousa MV. Waist circumference is better associated with high density lipoprotein (HDL-c) than with body mass index (BMI) in adults with metabolic syndrome. *Nutr Hosp* 2011; 26 (6): 1328-32.
- Pimentel GD, Moreto F, Takahashi MM, Portero-McLellan KC, Burini RC. Sagital abdominal diameter, but not waist circumference is strongly associated with glycemia, triacilglycerols and HDL-C levels in overweight adults. *Nutr Hosp* 2011; 26 (5): 1125-9.
- 34. Lira FS, Pimentel GD, Santos RV, Oyama LM, Damaso AR, Oller do Nascimento CM, Viana VA, Boscolo RA, Grassmann V, Santana MG, Esteves AM, Tufik S, de Mello MT. Exercise training improves sleep pattern and metabolic profile in elderly people in a time-dependent manner. *Lipids Health Dis* 2011; 10: 1-6.
- Gomes FS. Frutas, legumes e verduras: recomendações técnicas versus constructos sociais. *Rev Nutr* 2007; 20 (6): 669-80.
- Ferreira VA, Magalhães R. Obesidade e pobreza: o aparente paradoxo. Um estudo com mulheres da Favela da Rocinha, Rio de Janeiro, Brasil. *Cad Saúde Públ* 2005; 21 (6): 1792-800.
- Claro RM, Machado FMS, Bandoni DH. Evolução da disponibilidade domiciliar de alimentos no município de São Paulo no período de 1979 a 1999. *Rev Nutr* 2007; 20 (5): 483-90.
- Espíndola CR, Blay SL. Bulimia e transtorno da compulsão alimentar periódica: revisão sistemática e metassíntese. *Rev Psiq Rio Grande Sul* 2006; 28 (3): 265-75.